

# Manual Materials Handling (MMH)

# MMH - Mechanical Aids for Transporting Materials - I

### On this page

How can mechanical aids be used?

#### How can mechanical aids be used?

Mechanical aids reduce physical effort, making materials handling easier and safer. For specialized mechanical aids, see <u>MMH - Mechanical Aids for Transporting Materials - II</u>.

- Check for the availability of mechanical aids before lifting or moving loads.
- Select the right equipment to complete the task.
- Do not operate any equipment if you are not trained to use it.
- Keep the equipment in good and safe operating condition. It saves effort while transporting loads.
- Make sure equipment is maintained properly and inspected regularly.
- Visually inspect the equipment for any defects such as loose wheels or damaged platforms before use.
- Always push the equipment rather than pull it.
- Use rolling platforms to assist in carrying and handling heavy objects where limited space does not allow for a comfortable body position.

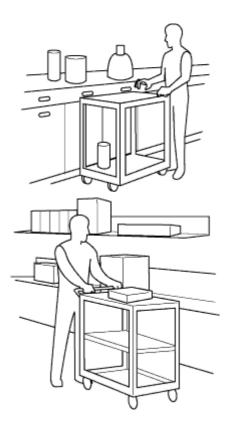




• Use a hand truck to move bulky objects.



• Use a shelf truck to move a variety of objects.






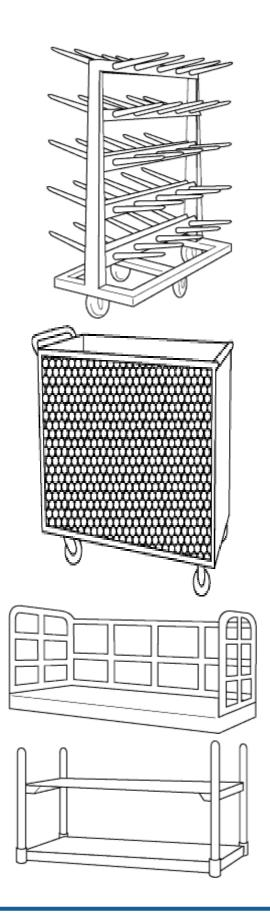
• Use a platform truck to move heavy, irregularly shaped objects.



• Use a semi-live skid for temporary storage of work.



• Select the rack or bin that suits the task and mount it on a semi-live skid or platform truck.



Fact sheet confirmed current: 2023-07-11

Fact sheet last revised: 2018-11-28

## **Disclaimer**

Although every effort is made to ensure the accuracy, currency and completeness of the information, CCOHS does not guarantee, warrant, represent or undertake that the information provided is correct, accurate or current. CCOHS is not liable for any loss, claim, or demand arising directly or indirectly from any use or reliance upon the information.